Trust Land Transfer Proviso Work Group

Meeting 6



September 14, 2021, 12 p.m. - 4 p.m.

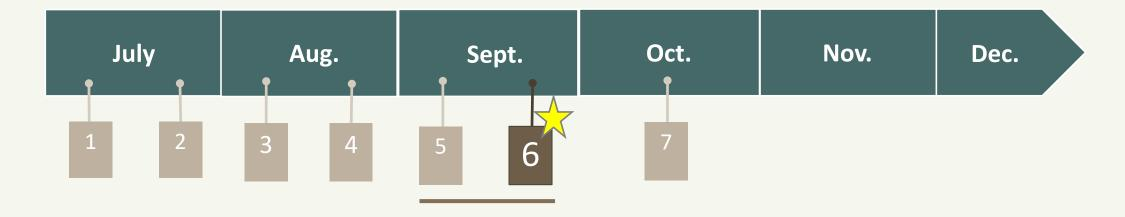


Agenda

12:00 – 12:30	WELCOME AND WORK GROUP BUSINESS Timeline Review and Agenda Notes Overview/ Revised Draft Process Framework	Lisa
12:30 – 1:30	DRAFT PROCESS FRAMEWORK Group Discussion	All
1:30 – 1:40	BREAK	All
1:40 — 2:40	DRAFT PROCESS FRAMEWORK – continued Group Discussion	All
2:40 – 2:50	Break	All
2:50- 3:50	TRACKING & REPORTING- Transferred & Replacement Lands Real Property Replacement Account Land Bank Group Discussion	Angus All
3:50 – 4:00	WRAP UP / NEXT MEETING – PATH FORWARD	Lisa



Project timeline



Meetings 5 and 6: Develop new process options

- Work group synthesizes issues and opportunities
- Consider, discuss, consolidate and/or reduce new process options
- Work group identifies a recommended option(s) to move forward



Meeting Notes







Draft Process Framework

Review

Discussion





The Land Bank

RCW 79.19



What is the Land Bank used for?

Holding area for desirable properties waiting to become trust land and former trust lands waiting to be sold; applies to any trust

To whom can the land be sold?

Anyone – public auction

Why?

- Acquire properties with better income potential
- Dispose of low income properties

Constraints:

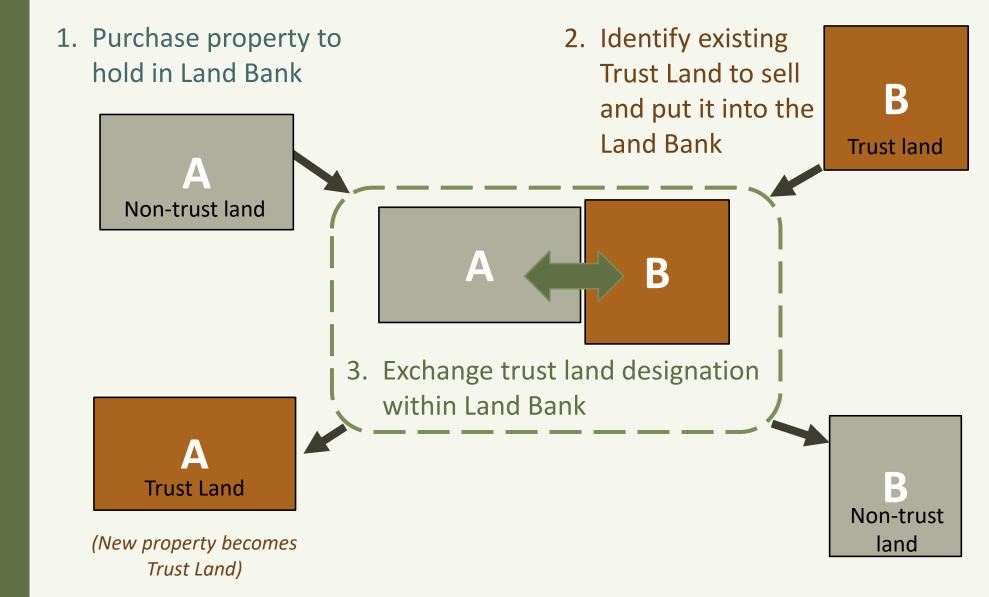
- Must acquire property first
- Total Land Bank acreage not to exceed 1,500 acres
- Exchanges must be of equal value
- Must be sold for at least for fair market value
- For state forestland must be in same county (ideally in same taxing district[s])

What is the income from public auction used for?

To purchase additional Land Bank Properties



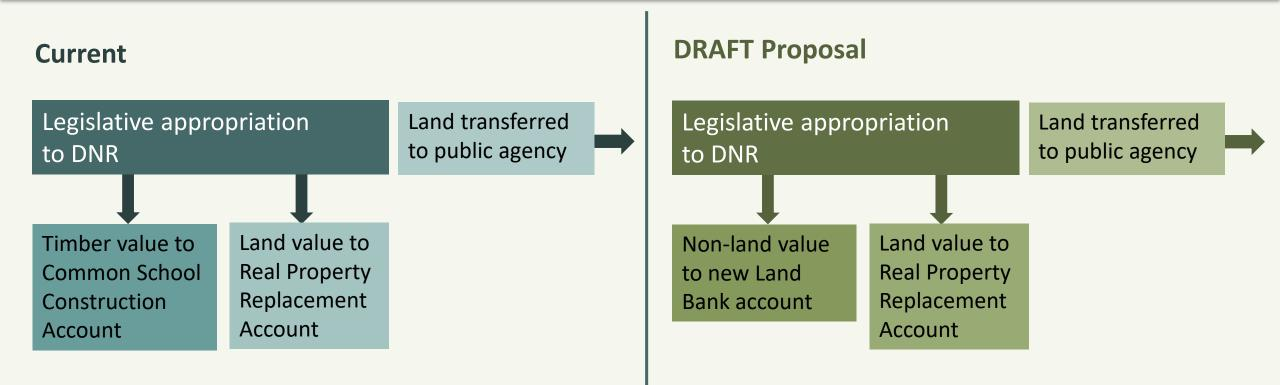
How Does the Land Bank Work?



RCW 79.19

Trust Land Transfer





Upcoming Work Group Meeting(s)

- Work group reviews draft summary
- Work group identifies what, if any, steps remain related to the new TLT process
- Wrap up

Meeting #6.5?

Meeting #7: Late October

