### Make Sure You **Build a Safe Campfire\***

Start your fire only after receiving landowner's written permission if you are on someone else's property.

**RECREATION FIRES REQUIRE NO PERMIT IF THEY ARE:** 





In a campfire pit, camp stove or barbecue.





OK TO LEAVE

### **COMPLETELY EXTINGUISH** THE FIRE BEFORE YOU LEAVE

Use water to drown the campfire and use a shovel to stir the water and coals to cool it down. Repeat as needed.

\* Recreational fires and campfires are not allowed on state lands except in approved designated campgrounds.

### Other Resources

### **SILVICULTURAL DEBRIS BURNING IN SOUTHWEST WASHINGTON**

Washington State Department of Natural Resources, DNR Pacific Cascade Region, in Castle Rock 360 577-2025

### **AGRICULTURAL, YARD AND GARDEN BURNING IN PACIFIC AND GRAY'S HARBOR COUNTY**

Olympic Region Clean Air Agency 1-800-422-5623

http://www.orcaa.org

### AGRICULTURAL, YARD AND **GARDEN BURNING**

Clark, Cowlitz, Lewis, Skamania, & Wahkiakum counties **Southwest Clean Air Agency** 1-800-633-0709

http://www.swcleanair.org

**DEBRIS BURNING IS** THE LEADING CAUSE OF **WILDFIRES ON STATE-PROTECTED** LANDS, AND ACCOUNTS FOR **ABOUT 1/3 OF ALL WILDFIRES** 

**FOUGHT SINCE 1986** 

BY DNR.

**Outdoor Burning Rules** on DNR-protected lands for Clark, Cowlitz, Grays Harbor, Lewis, Pacific, Skamania, and Wahkiakum counties.



# **Outdoor Burning Rules**

**General rules & guidelines to** help you burn safely and legally on state-protected lands.



- **Before you burn, call:** Before you burn, cam 800-323-BURN (2876)
- or visit.
  burnportal.dnr.wa.gov Or visit:
- Prior to igniting your fire.
- To check current burn restrictions

LOCAL FIRE DISTRICT PHONE



**BEFORE YOU BURN, CALL** 800-323-BURN (2876) burnportal.dnr.wa.gov





Outdoor burning within Urban Growth Areas requires a permit. Contact DNR for more information.





## A WRITTEN PERMIT IS NOT REQUIRED IF THE PLANNED BURN MEETS THE FOLLOWING REQUIREMENTS



**THAN 1 PILE** 

AT ANY TIME

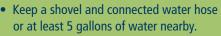
OK TO LEAVE

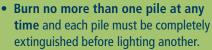
FIRE

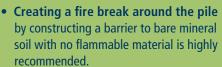
**BREAK** 

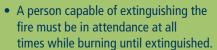
Burn only in calm or light winds.

Don't burn when the wind is swaying trees, extending flags or causing rough waves on the water.









Completely extinguish the fire, with no heat or smoke throughout burnt area, including below

surface, before leaving the burn site.

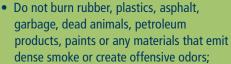
FIRE

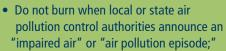
**BREAK** 

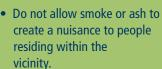




October 16 – June 30: less than 10 ft. July 1 – October 15: less than 4 ft.









NO BURN BARRELS



See Above

## CREATE A FIRE BREAK AROUND THE PILE

by constructing a barrier to bare mineral soil with no flammable material.



An open fire must be on a non-combustible surface and at least 50 ft from combustible objects (buildings, fences, etc.).

#### A DNR PERMIT IS REQUIRED FOR

- Any burning that cannot meet all the standards listed under "Burning Without a Permit" panel;
- Burning of any machine piled material;
- Burning within 500 feet of forest slash and 50 feet of structures.

A permit may be required for burning debris from land clearing. Contact DNR or your local clean air agency to determine type of permit needed.

BURNING RESPONSIBLY IS THE BEST WAY TO PREVENT UNWANTED WILDFIRES AND THOUSANDS OF DOLLARS IN SUPPRESSION COSTS.



#### **BURN BANS**

Outdoor burning may be completely suspended by the DNR at any time. Such restrictions may be announced

when in judgment of the department an unusual fire danger is present.



BEFORE YOU BURN, CALL 800-323-BURN (2876) burnportal.dnr.wa.gov