

Board of Natural Resources

Product Sales & Leasing Division

Timber Sales Program

July 3, 2018



Topics

- June 2018 Results
- Final Fiscal Year 2018 Results
- Proposed Sales for August & September 2018 (Action Item)



June 2018 Results

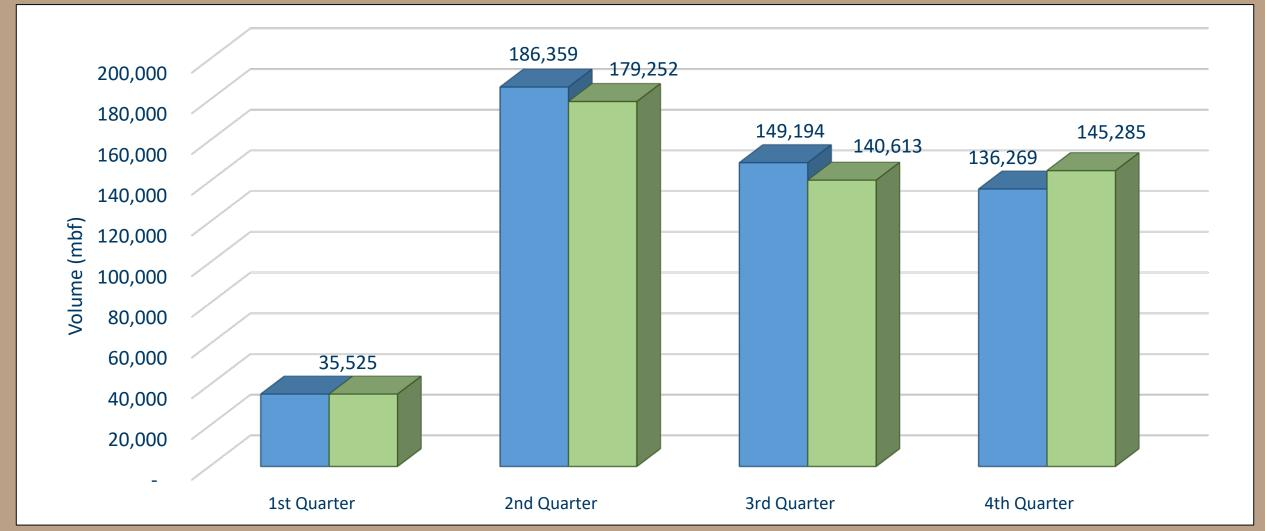
SALES OFFERED

- 10 sales
- 43.7 mmbf
- \$11.8 million
- \$270/mbf

SALES SOLD

- 10 Sales
- 43.7 mmbf
- \$14.9 million
- \$341/mbf
- Average # of Bids=1.8

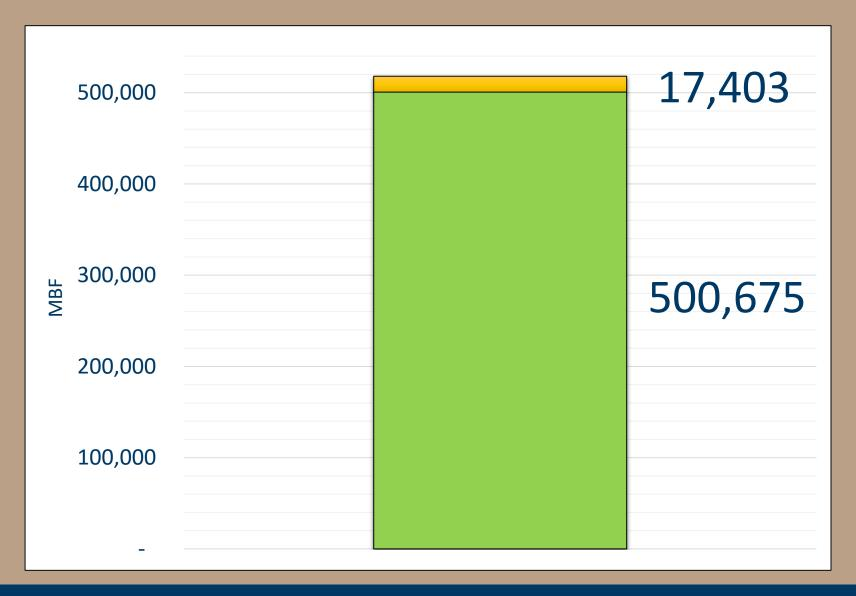
Fiscal Year 2018 Quarterly Volume Planned* vs. Sold



*Based on planned volume as of 5-1-18

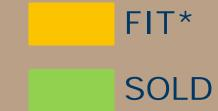


Fiscal Year 2018 Total Volume



Total Sold: 518,078 mbf

FY 2018 Target (non-FIT)
503 mmbf





Fiscal Year 2018 Total Values

Standard Sale (non-FIT)
Total Sold Value: *

Approx.

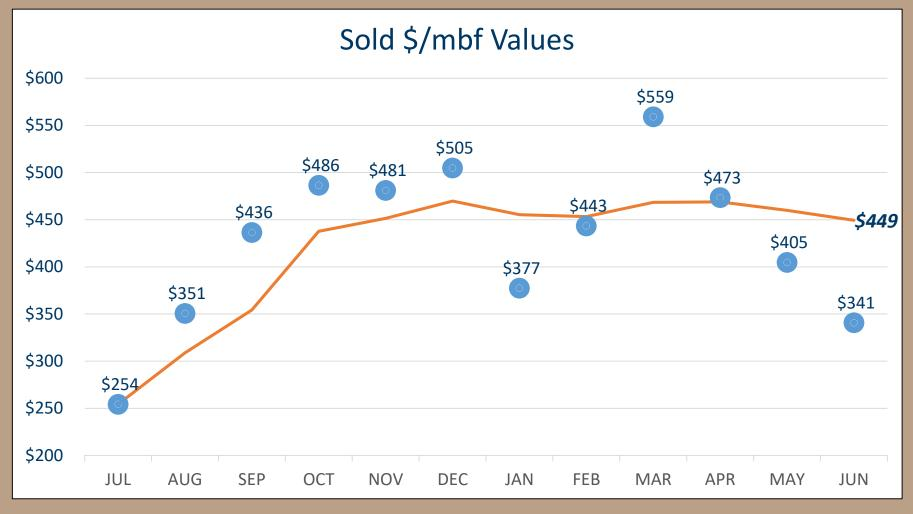
\$225,030,310

FIT Sold Value:

Approx.

\$3,147,650

Note: Final revenues will be different than "sold value" due to sort and scale sales







Current Proposal

Total Proposal

- 11 sales
- 47.4 mmbf
- \$22.7 million
- \$480/mbf

August

- 7 sales
- 29.8 mmbf
- \$16.5 million
- \$552/mbf

September

- 4 sales
- 17.6 mmbf
- \$6.3 million
- \$357/mbf

Recommend all sales be approved for auction

