

Annual Review of State Trust Lands Management Fiscal Year 2016

July 1, 2015 – June 30 2016

A Report to the Board of Natural Resources

Angus Brodie & Darin Cramer December 2016



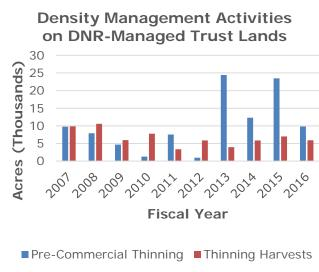
Trust Lands Topics Fiscal Year 2016

- Aspects of Forest Management
 - Investing in Forest Stands
 - Technology Investments
 - Volume Sold/Value Earned
 - Roads
- Leasing
- Transactions

Investing in Forest Stands

- Seed and Seedling Production:
 - Woods-run collection was 285 bushels
 - Seed orchard production 349 bushels
 - Shipped 5.4 million seedlings for reforesting state trust lands
- Forest Establishment:
 - Approximately 17,000 acres planted
 - 98 percent of regeneration harvests were hand planted
- Forest Stand Tending:
 - 23,000 acres treated for weeds
 - 10,000 acres pre-commercially thinned
 - 6,000 acres commercially thinned



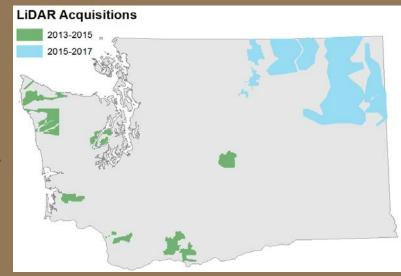




Research & Technology

Investments

- Remote sensed forest inventory
 - Acquired 500,000 acres of LiDAR and measured 1,100 field plots
 - Current coverage 98% of all DNRmanaged forest lands
- In progress
 - Replacing 20-year database for planning and tracking forest management activities
 - Silviculture research on postwildfire replanting
 - Mobile development-staying relevant with a modern workforce
 - ESRI story maps- helping stakeholders understand our work through the power of data



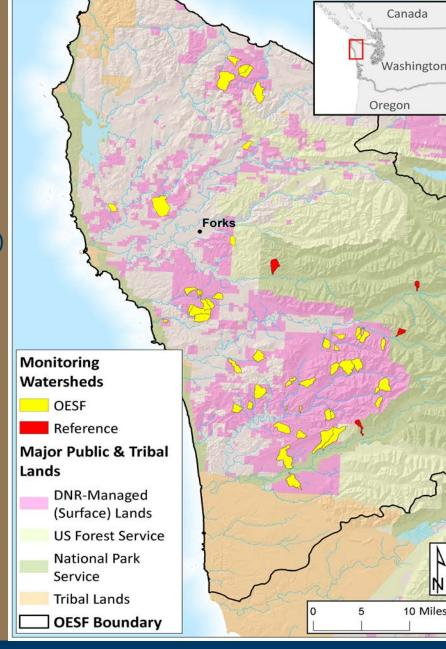


Welcome to the
Marbled Murrelet Long-Term
Conservation Strategy
Story Map

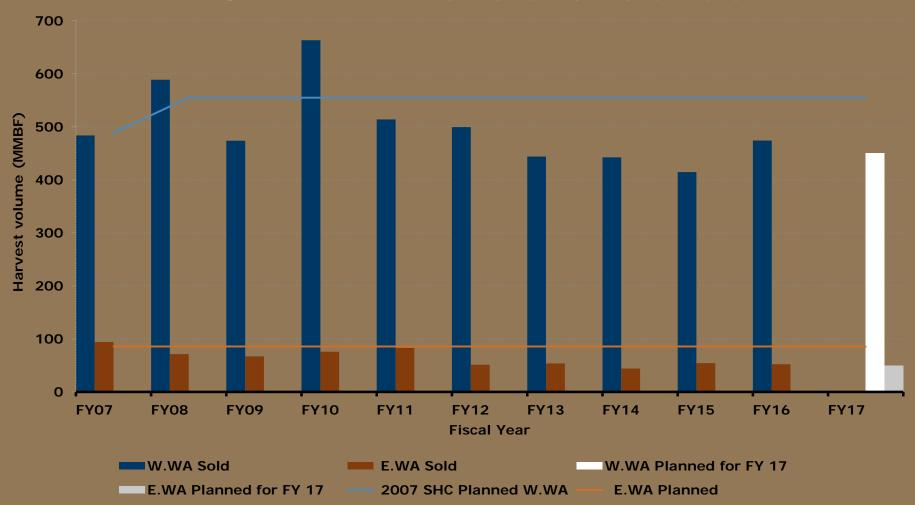


Research and Monitoring

- Monitoring
 - Young stand performance
 - Habitat Conservation Plan (HCP)
 Implementation
 - HCP Effectiveness
 - Northern Spotted Owl
 - Riparian
 - HCP Validation
 - Salmon in the OESF
- Key Research
 - Silviculture
 - Gap dynamics

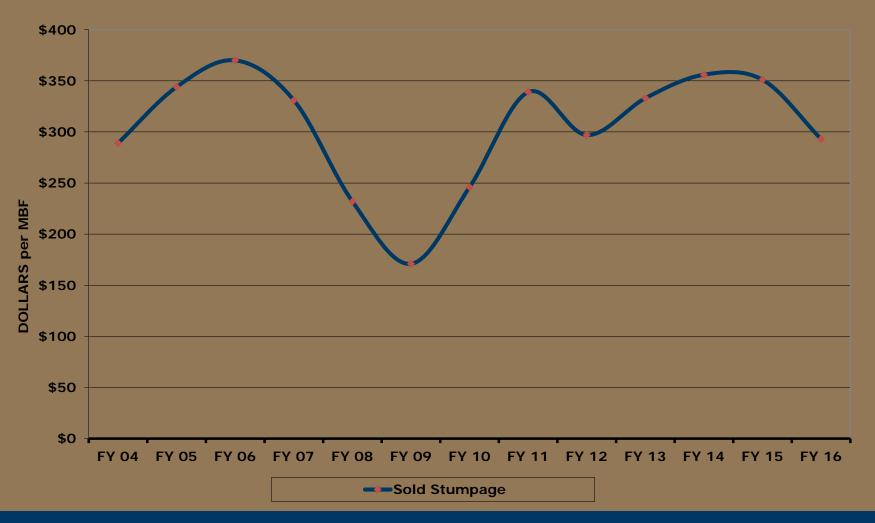


Timber Volume Sold FY07 - FY16 Sold Sales





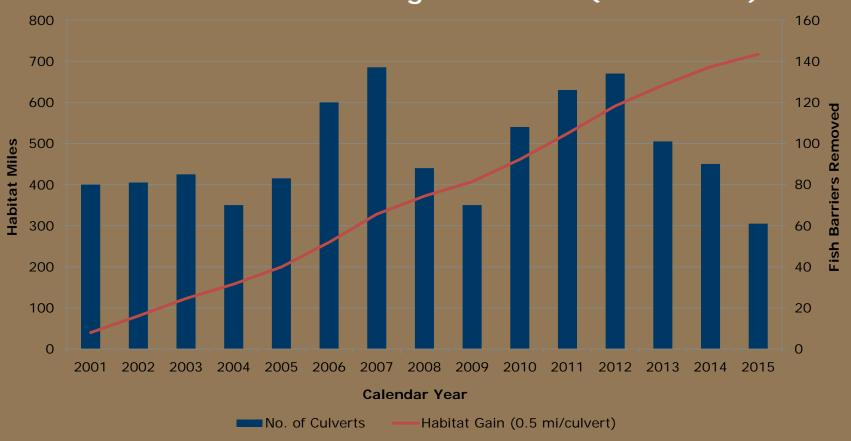
Stumpage Sales Values FY04-FY16





RMAPS: Fish Passage Culverts


Number of projects completed per year Potential linear habitat gain in miles (cumulative)





RMAPS: Example

After



Tributary to the Hoh River

Total Timber & Leasing Revenue Earned Fiscal Year 2016

Fiscal Year 2016 – Dollars in Millions	
Leasing	\$41.4
Timber	\$164.7
Total Revenue	\$206.1

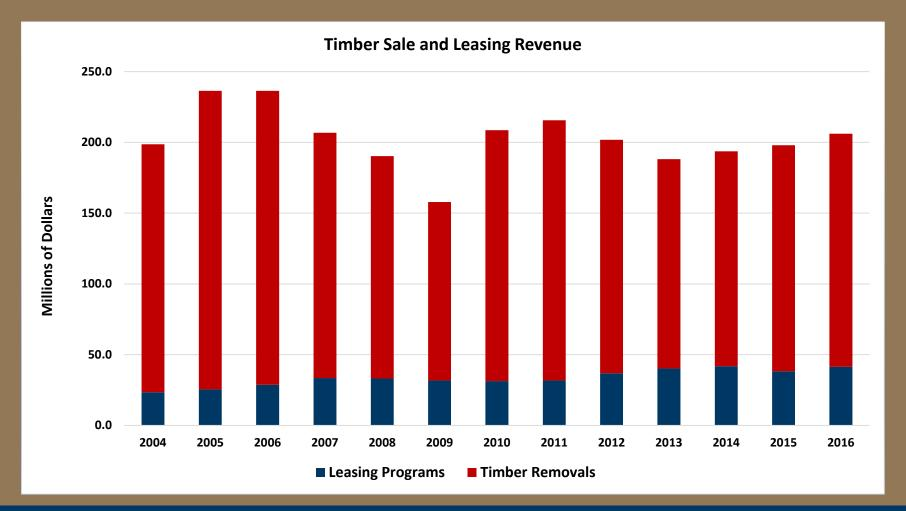


Leasing Program Revenue

Fiscal Year 2016	
Agricultural Leases	\$21,308,740
Grazing	\$1,061,646
Commercial Real Estate	\$8,958,009
Special Forest Products	\$587,375
Property Leases	\$1,997,102
Communication Sites	\$4,488,305
Minerals, Oil, & Gas	\$27,065
Rock, Sand, & Gravel	\$2,183,217
Rights of Way	\$808,827
Miscellaneous Revenue	\$178,536
Leasing Total	\$41,420,286



Total Timber & Leasing Revenue 2004 - 2016





Trust Land Investments Results to Date

- Acquired five legal access agreements to DNR land across other landowners, and granted eight access agreements across DNR land
- Completed planning for 10
 remaining federal injunction
 fish passage barrier culverts
 on the Olympic Peninsula
 before the October 2016
 deadline



Trust Land Investments Results to Date

- Ag Pasco Kahlotus Road
 Purchase, highly productive
 irrigated farm land with
 water rights as key value.
- Ag Implement new method to adjust cash rent for irrigated leases.
- Ag- Grazing lease, cooperative monitoring photo points implemented.



Transactions Highlights Fiscal Year 2016

Trust Acquisitions:

1770 acres of forest land

Conservation and Local Government Dispositions: 528 acres

- DNR NRCAs, 90 acres
- Parks and Open Space, 353 acres
- Schools and Local Government Facilities, 85 acres









